SCEPPI ME MULCHING EQUIPMENT SPECIALISTS



FLAIL MULCHERS MEDIUM DUTY

SML - SMWA REV CF - SMWA S SMWO - SMWA SLIM - SMWA K SMO - SMO REV CF - SMO FH

20 - 95 HP

seppi me













INNOVATION

- > over 70 years experience mulching equipment specialists since 1971
- > continuous research for new solutions and technologies
- > optimal material, with low wear

QUALITY

- > every machine is tested before leaving the factory
- > use of the best components only
- > low wear

RELIABILITY

- > high performance machines
- > close to customer sales and service network
- > fast and efficient customer care







Open rear hood: to mulch grass with low power consumption

Professional flail mowers for more than 45 years!

How to work with a SEPPI flail mower?

For over 45 years SEPPI flail mowers have been working to satisfy professionals in agriculture and greenspace maintenance.

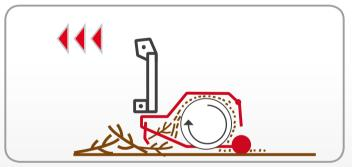
Strength and reliable performance, both in grass and wood, saves time and costs compared to less professional machines.

With a vast range of options and accessories, every machine can be equipped to meet specific professional needs, individual requirements or working conditions.

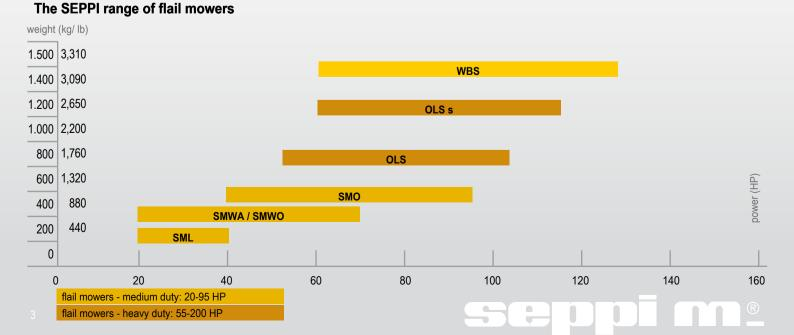
This is why SEPPI mulchers are so popular with professional users!

SEPPI flail mowers (medium duty):

- > power from 20 to 95 HP
- mulches grass, prunings and bushes up to 7 cm [2.8"] in diameter



Closed rear hood: to smoothly mulch prunings and branches



The **SML** flail mower is ideal for small HP tractors. Several different options are available for the machine, guaranteeing a perfect result, whatever the conditions.

position of the rear linkage adjustable

Powerful but light!

features	SML
mulches grass and prunings up to	3 cm [1.2"] Ø
working speed	3-10 km/h
ISO 3-point rear linkage	cat. 1
position of the linkage adjustable (2 slots)	by 17 cm [6.7"]
gearbox with freewheel	540 rpm
input shaft	1 3/8" Z=6
number belts	3
support roller, adjustable in height	standard
front protection	metal flaps
rear protection	rubber flap
standard flails	SMW

OPT	options
008	PTO drive shaft
031	rotor with Y knives on shackles
162	chevrons for transportation on public roads

standard: rotor with SMW flails





working width cm ["]	overall width cm ["]	depth cm ["]	height cm ["]	weight* kg [lb]	SMW flails standard #	Y-knives OPT 031 #	roller mm ["] Ø	kW** min-max	HP** min-max
105 [41]	125 [49]	90 [35]	95 [37]	265 [580]	18	9	133 [5.2]	15-29	20-40
125 [49]	145 [57]	90 [35]	95 [37]	290 [640]	24	12	133 [5.2]	15-29	20-40
155 [61]	175 [69]	90 [35]	95 [37]	330 [720]	27	15	133 [5.2]	15-29	30-40
175 [69]	195 [77]	90 [35]	95 [37]	350 [770]	33	18	133 [5.2]	15-29	30-40
200 [79]	220 [87]	90 [35]	95 [37]	380 [840]	39	21	133 [5.2]	15-29	35-40

* The weight of the machine is approximate, it refers to the standard version without any options and it may vary. ** The indicated kW and HP refer to the power required at the PTO output shaft, not to the nominal tractor power.

seppi m.







OPT

008

030

018

066

096

028

006

162

-

options

PTO drive shaft

rotor with Y knives

1000 rpm gearbox

and double freewheel

rake hood with rakes

on public roads

additional 3-point linkage

equipment for under canopy

GS EN13524 (types 175/200 + OPT006)

rubber protection against impact of stones

gearbox with automatic inverter

additional rubber front protection chevrons for transportation

maintenance (see separate bochure)

20-70 HP

Reversible flail mulcher for compact tractors.

features	SMWA rev cf
mulches grass and prunings up to	5 cm [2"] Ø (225: 3 cm)
working speed	3-10 km/h
ISO 3-point linkage	cat. 1 & 2, reverse drive
position of the linkage adjustable (2 slots)	by 17 cm [6.7"]
gearbox with freewheel and through shaft	540 rpm
input shaft	1 3/8" Z=6
number belts	up to 155 cm: 3 from 175 cm: 4
support roller, adjustable in height	standard
adjustable hood with rubber protection	standard
front protection	metal flaps or chains
standard rotor	SMW flails

Agriculture or greenspace maintenance? All easy – with a strong flail mower mulching grass, prunings and bushes up to 5 cm [2"] in diameter.

The **SMWA rev cf** standard version has manual side shift with two position bolt-on hitch: central and 17 cm [6.7"] to the right.



counterknives inside the casing gives a perfect result while mulching

SMWA rev cf Y-knives OPT 030 flails working width cm ["] cm ["] depth cm ["] height cm ["] weight* kg [lb] roller mm ["] Ø kW** HP** standard min-max min-max 85 [34] 97 [38] 90 [35] 95 [37] 260 [570] 9 12 133 [5.2] 14-41 20-55 95 [37] 107 [42] 90 [35] 95 [37] 290 [640] 9 12 133 [5.2] 14-41 20-55 105 [41] 117 [46] 90 [35] 95 [37] 310 [680] 9 15 133 [5.2] 14-41 20-55 133 [5.2] 115 [45] 127 [50] 90 [35] 95 [37] 320 [700] 12 15 16-41 21-55 12 133 [5.2] 16-48 21-65 125 [49] 137 [54] 90 [35] 95 [37] 330 [730] 18 360 [790] 12 18 133 [5.2] 19-48 26-65 135 [53] 147 [58] 90 [35] 95 [37] 90 [35] 95 [37] 390 [860] 15 21 133 [5.2] 19-48 26-65 145 [57] 157 [62] 22-48 155 [61] 167 [66] 90 [35] 95 [37] 420 [920] 15 21 133 [5.2] 30-65 187 [74] 18 24 22-52 30-70 175 [69] 90 [35] 95 [37] 440 [970] 133 [5.2] 21 30 26-52 200 [79] 212 [84] 90 [35] 95 [37] 470 [1,030] 133 [5.2] 35-70 237 [93] 90 [35] 95 [37] 490 [1,080] 24 33 133 [5.2] 26-52 225 [89] 35-70







Reversible & with side shift!

features SMWA s Agriculture or greenspace maintenance? All easy - with a strong flail mower mulches grass and prunings up to 5 cm [2"] Ø mulching grass, prunings and bushes up to 5 cm [2"] in diameter. 3-10 km/h working speed up to 135 cm: cat. 1 ISO 3-point linkage, reverse drive The SMWA s can be shifted to the right from 145 cm: cat. 1 & 2 up to a maximum of 27 cm [10.6"]. side shift linear hydraulic 27 cm [11"] The side shift is linear and works even while the machine is gearbox with freewheel and through shaft 540 rpm mowing, with hydraulic control from the tractor seat. input shaft 1 3/8" Z=6 up to 155 cm: 3 number belts from 175 cm: 4 support roller, adjustable in height standard adjustable hood with rubber protection standard metal flaps or chains front protection standard rotor SMW flails gearbox with OPT options freewheel and through shaft for 008 PTO drive shaft front drive rotor with Y knives 030 018 1000 rpm gearbox 066 gearbox with freewheel 096 additional 3-point linkage 028 rake hood with rakes 006 additional rubber front protection counterknives inside the XAN sweeper casing gives a perfect XID herbicide spraying system result while mulching chevrons for transportation 162 on public roads

SMWA s linear side shift L = working width D = 27 cm [10"]

SMWA



working width cm ["]	overall width cm ["]	depth cm ["]	height cm ["]	weight* kg [lb]	flails standard #	Y-knives OPT 030 #	roller mm ["] Ø	kW** min-max	HP** min-max
					-				
105 [41]	117 [46]	90 [35]	95 [37]	310 [680]	9	15	133 [5.2]	14-41	20-55
115 [45]	127 [50]	90 [35]	95 [37]	320 [700]	12	15	133 [5.2]	16-41	21-55
125 [49]	137 [54]	90 [35]	95 [37]	330 [730]	12	18	133 [5.2]	16-48	21-65
135 [53]	147 [58]	90 [35]	95 [37]	360 [790]	12	18	133 [5.2]	19-48	26-65
145 [57]	157 [62]	90 [35]	95 [37]	390 [860]	15	21	133 [5.2]	19-48	26-65
155 [61]	167 [66]	90 [35]	95 [37]	420 [920]	15	21	133 [5.2]	22-48	30-65
175 [69]	187 [74]	90 [35]	95 [37]	440 [970]	18	24	133 [5.2]	22-52	30-70
200 [79]	212 [84]	90 [35]	95 [37]	470 [1,030]	21	30	133 [5.2]	26-52	35-70








Ultra slim mulching mower!

features	SMWA slim
mulches grass and prunings up to	5 cm [2"] Ø
working speed	3-10 km/h
ISO 3-point linkage	cat. 1 & 2, reversible
side shift	linear hydraulic
gearbox with freewheel and through shaft	540 rpm
input shaft	1 3/8" Z=6
power belts	2+3
low belt protection	standard
support roller, adjustable in height	standard
adjustable hood with rubber protection	standard
front protection	metal flaps or chains
standard rotor	SMW flails

OPT	options
008	PTO drive shaft
030	rotor with Y knives
018	1000 rpm gearbox
066	reinforced roller
096	additional 3-point linkage frame
028	rake hood with rakes
006	additional rubber front protection
XAN	sweeper
XID	herbicide spraying system
162	chevrons for transportation on public roads



SMWA slim

the crop

D D

hydr. side shift

working width cm ["]	overall width cm ["]	depth cm ["]	side height cm ["]	hitch height cm	weight* kg [lb]	flails standard #	Y-knives OPT 030 #	roller mm ["] Ø	kW** min-max	HP** min-max
135 [53]	143 [56]	90 [35]	54 [21]	110 [43]	405 [893]	12	18	133 [5.2]	19-48	26-65
145 [57]	153 [60]	90 [35]	54 [21]	110 [43]	415 [915]	15	21	133 [5.2]	19-48	26-65
155 [61]	163 [64]	90 [35]	54 [21]	110 [43]	465 [1,025]	15	21	133 [5.2]	22-48	30-65
175 [69]	183 [72]	90 [35]	54 [21]	110 [43]	480 [1,058]	18	24	133 [5.2]	22-48	30-65
200 [79]	208 [82]	90 [35]	54 [21]	110 [43]	535 [1,180]	21	30	133 [5.2]	26-48	35-65
225 [89]	233 [92]	90 [35]	54 [21]	110 [43]	590 [1,300]	24	33	133 [5.2]	26-48	35-65

* The weight of the machine is approximate, it refers to the standard version without any options and it may vary.
** The indicated kW and HP refer to the power required at the PTO output shaft, not to the nominal tractor power.









The innovative drive concept and compact design make the SMWA slim highly manoeuvrable in tight situations.

It allows the machine to mulch very close to the crop. Also it can work directly under the canopy without damaging fruit.

Power in a light package !

35-70) HP
-------	------



SMWA ĸ

Compact mulcher for professional & univeral use with specific characteristics

With a double skin casing made of wear resistant steel, the **SMWA k** is a perfect mulcher for exacting conditions. The lightweight construction allows work on sloping ground. With a manual inverter the mulching result can be optimized. Depending on the direction of the rotor shaft it mulches low or high grass and brush.

Rotor with SMW duo, Y knive and swinging hammers work with both rotation directions.

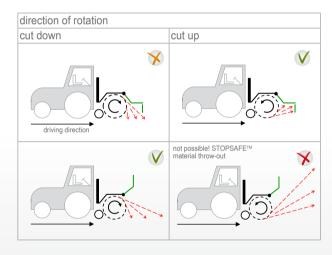
standard: rotor with SMW duo



rotor with Y knives

OPT 240: Forstrotor mit Schlägeln





HARDOX[®] WEAR PLATE

chassis made of wear-resistant steel reinforced by additional plates

WAk									
overall width cm ["]	depth cm ["]	height cm ["]	weight* kg [lb]	standard flails #	Y-knives OPT 030 #	hammers OPT 240 #	roller mm ["] Ø	kW** min-max	HP** min-max
167 [66]	90 [35]	105 [41]	425 [940]	15	21	26	152 [6.0]	26 - 52	35 - 70
187 [74]	90 [35]	105 [41]	480 [1060]	18	24	29	152 [6.0]	26 - 52	35 - 70
212 [84]	90 [35]	105 [41]	540 [1190]	21	30	Х	152 [6.0]	26 - 52	35 - 70
237 [93]	90 [35]	105 [41]	610 [1350]	24	33	Х	152 [6.0]	26 - 52	35 - 70
	overall width cm ["] 167 [66] 187 [74] 212 [84]	overall width cm ["] depth cm ["] 167 [66] 90 [35] 187 [74] 90 [35] 212 [84] 90 [35]	overall width cm ["] depth cm ["] height cm ["] 167 [66] 90 [35] 105 [41] 187 [74] 90 [35] 105 [41] 212 [84] 90 [35] 105 [41]	overall width cm ["] depth cm ["] height cm ["] weight* kg [lb] 167 [66] 90 [35] 105 [41] 425 [940] 187 [74] 90 [35] 105 [41] 480 [1060] 212 [84] 90 [35] 105 [41] 540 [1190]	overall width cm ["] depth cm ["] height cm ["] weight* kg [lb] standard fiails # 167 [66] 90 [35] 105 [41] 425 [940] 15 187 [74] 90 [35] 105 [41] 480 [1060] 18 212 [84] 90 [35] 105 [41] 540 [1190] 21	overall width cm ["] depth cm ["] height cm ["] weight* kg [lb] standard fiails # Y-knives OPT 030 # 167 [66] 90 [35] 105 [41] 425 [940] 15 21 187 [74] 90 [35] 105 [41] 480 [1060] 18 24 212 [84] 90 [35] 105 [41] 540 [1190] 21 30	overall width cm ["] depth cm ["] height cm ["] weight* kg [lb] standard fiails # Y-knives OPT 030 # hammers OPT 240 # 167 [66] 90 [35] 105 [41] 425 [940] 15 21 26 187 [74] 90 [35] 105 [41] 480 [1060] 18 24 29 212 [84] 90 [35] 105 [41] 540 [1190] 21 30 X	overall width cm ["] depth cm ["] height cm ["] weight* kg [lb] standard fiails # Y-knives OPT 030 # hammers OPT 240 # roller mm ["]Ø 167 [66] 90 [35] 105 [41] 425 [940] 15 21 26 152 [6.0] 187 [74] 90 [35] 105 [41] 480 [1060] 18 24 29 152 [6.0] 212 [84] 90 [35] 105 [41] 540 [1190] 21 30 X 152 [6.0]	overall width cm ["] depth cm ["] height cm ["] weight* kg [lb] standard flails # Y-knives OPT 030 # hammers OPT 240 # roller mm ["]Ø kW** min-max 167 [66] 90 [35] 105 [41] 425 [940] 15 21 26 152 [6.0] 26 - 52 187 [74] 90 [35] 105 [41] 480 [1060] 18 24 29 152 [6.0] 26 - 52 212 [84] 90 [35] 105 [41] 540 [1190] 21 30 X 152 [6.0] 26 - 52







Mulcher with generous side shift.

features	SMWO
mulches grass and prunings up to	5 cm [2"] Ø
working speed	3-10 km/h
ISO 3-point linkage	cat. 1 & 2
parallel linkage side shift	standard
gearbox with freewheel and through shaft	540 rpm
input shaft	1 3/8" Z=6
number belts	up to 155 cm: 3 from 175 cm: 4
support roller, adjustable in height	standard
adjustable hood with rubber protection	standard
front protection	metal flaps or chains
standard rotor	SMW flails

The model **SMWO** is distinguished by an extraordinarily wide side shift to the right.

The parallel linkage system allows the machines to work under the trees and close to the crop leaving a much cleaner result.

rake hood with rakes to pick up prunings

OPT	options	
008	PTO drive shaft	
030	rotor with Y knives	
018	1000 rpm gearbox	
046	hydraulic side shift	112
028	rake hood with rakes	5 8
006	additional rubber front protection	
162	chevrons for transportation on public roads	counterkr
-	equipment for under canopy maintenance (see separate bochure)	casing giv result whi

D



counterknives inside the casing gives a perfect result while mulching

XXXXX

SMWO (standard) parallel linkage side shift

L = 125-150	L = 155-200
d = 73 cm [29"]	d = 81 cm [32"]
D = 62 cm [24'']	D = 62 cm [24"]

010									
working width cm ["]	overall width cm ["]	depth cm ["]	height cm ["]	weight* kg [lb]	SMW flails standard #	Y-knives OPT 030 #	roller mm ["] Ø	kW** min-max	HP** min-max
125 [49]	137 [54]	120 [47]	95 [37]	350 [774]	12	18	133 [5.2]	16-48	21-65
135 [53]	147 [58]	120 [47]	95 [37]	400 [878]	12	18	133 [5.2]	19-48	26-65
145 [57]	157 [62]	120 [47]	95 [37]	420 [926]	15	21	133 [5.2]	19-48	26-65
155 [61]	167 [66]	120 [47]	95 [37]	430 [948]	15	21	133 [5.2]	22-48	30-65
175 [69]	187 [74]	120 [47]	95 [37]	480 [1,050]	18	24	133 [5.2]	22-52	30-70
200 [79]	212 [83]	120 [47]	95 [37]	500 [1,100]	21	30	133 [5.2]	26-52	35-70







The expert with extra wide side shift.

features	SMO
mulches grass and prunings up to	7 cm [2.8"] Ø
working speed	3-10 km/h
ISO 3-point linkage, reverse drive	up to 225 cm: cat. 1 & 2 from 250 cm: cat. 2
parallel linkage side shift	standard
gearbox with freewheel and through shaft	up to 200 cm: 540 rpm from 225 cm: 1000 rpm
input shaft	1 3/8" Z=6
number belts	up to 200 cm: 4 from 225 cm: 5
support roller, adjustable in height	standard
adjustable hood with rubber protection	standard
front protection	metal flaps or chains
standard rotor	up to 200 cm: SMW flails from 225 cm: SMO flails

The model SMW is distinguished by an extraordinarily wide side shift to the right.

The standard version is equipped with manual side shift, hydraulic side shift is optional. Total side shift is 73 cm [28.7"].

> rubber gauge wheels (option): protects the roller on uneven grounds and if there

As an option it is also available with central position and side shift to both sides.

are stones

OPT	options		
008	PTO drive shaft	CRUERING	divetable rear based
030	rotor with Y knives		adjustable rear hood o control the degree
019	540 rpm gearbox		of mulching
018	1000 rpm gearbox		0
046	hydraulic side shift		
209	side shift central bilateral		-
028	rake hood with rakes		
035	rubber gauge wheels		
006	additional rubber front protection		
162	chevrons for transportation on public roads		
-	equipment for under canopy maintenance (see separate bochure)		
aralle	tandard) I linkage side shift king width cm [27"]		

SMO Y-knives OPT_030 SMW flails working width cm ["] overall width cm ["] depth cm ["] height cm ["] weight* kg [lb] roller mm ["] Ø HP** kW** standard min-max min-max # # 125 [49] 140 [55] 120 [47] 120 [47] 460 [1,010] 12 18 133 [5.2] 29-63 40-85 150 [59] 120 [47] 120 [47] 490 [1,080] 21 165 [65] 15 133 [5.2] 29-63 40-85 175 [69] 120 [47] 190 [75] 120 [47] 540 [1,190] 18 21 133 [5.2] 29-63 40-85 200 [79] 215 [85] 120 [47] 21 30 35-63 48-85 120 [47] 590 [1,300] 133 [5.2] 225 [89] 240 [95] 120 [47] 24 33 152 [6.0] 35-70 48-95 120 [47] 650 [1,430] 250 [98] 265 [104] 120 [47] 120 [47] 710 [1,560] 27 36 152 [6.0] 41-70 55-95

* The weight of the machine is approximate, it refers to the standard version without any options and it may vary ** The indicated kW and HP refer to the power required at the PTO output shaft, not to the nominal tractor power







D

D = 73 cm [28"]

Road sides, meadows, pastures -

the **SMO rev cf** satisfies the needs of professionals in the most varied situations with an ever clean cut.

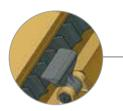
> reversilbe linkage for front or rear mount

Professional mulcher with reversible linkage.

features	SMW rev cf
mulches grass and prunings up to	7 cm [2.8"] Ø (275: 5 [2"])
working speed	3-10 km/h
ISO 3-point linkage	cat. 2 central fixed, reversible
gearbox with freewheel and through shaft	1000 rpm
input shaft	1 3/8" Z=6
number belts	up to 200 cm: 4 from 225 cm: 5
support roller, adjustable in height	standard
adjustable hood with rubber protection	standard
front protection	metal flaps or chains
standard rotor	up to 200 cm: SMO flails from 225 cm: SMW flails

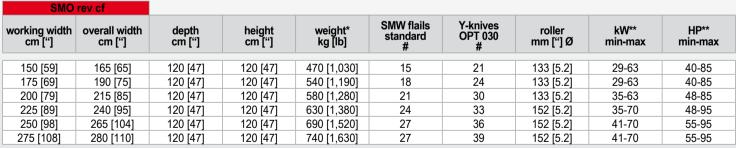
OPT options

008	PTO drive shaft
030	rotor with Y knives
019	540 rpm gearbox
066	gearbox with automatic inverter and double freewheel for reversible tractors
096	additional 3-point-linkage frame
028	rake hood with rakes
006	additional front rubber flap
035	rubber gauge wheels
162	chevrons for transportation on public roads
-	equipment for under canopy maintenance (see separate bochure)



counterknives inside the casing gives a perfect result while mulching

the metal flap safety protection prevents material from flying out of the machine









With reversible linkage & extra wide side shift.

features	SMO fh
mulches grass and prunings up to	7 cm [2.8"] Ø
working speed	3-10 km/h
ISO 3-point linkage	cat.1 & 2, reversible
side shift	linear hydraulic
gearbox with freewheel and through shaft	1000 rpm
input shaft	1 3/8" Z=6
number belts	up to 200 cm: 4 from 225 cm: 5
support roller, adjustable in height	standard
adjustable hood with rubber protection	standard
front protection	metal flaps or chains
standard rotor	up to 200 cm: SMO flails from 225 cm: SMW flails

The SMO fh is characterized by an innovative, pyramid-shaped 3-point linkage, suitable for front and rear attachment.

The top link connection may be reversed very easily, so allowing front or rear mount to be achieved without any heavy lifting. This linkage provides high stability and also the side shift is now very stressable.

adjustable hood

for adjusting the degree of mulching

OPT o	ptions
-------	--------

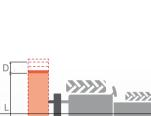
008	PTO drive shaft
030	rotor with Y knives
019	540 rpm gearbox
066	gearbox with automatic inverter and double freewheel for reversible tractors
006	additional front rubber flap
162	chevrons for transportation on public roads
-	equipment for under canopy maintenance (see separate bochure)

SMO fh linear side shift L = working width

wo

250 [98]

150-175 cm: D = 17 cm [7"] 200-275 cm: D = 28 cm [11"]



120 [47]



kW**
kW**
min-max
29-63
29-63
29-63
35-63
35-70

710 [1,560]

* The weight of the machine is approximate, it refers to the standard version without any options and it may vary.
** The indicated kW and HP refer to the power required at the PTO output shaft, not to the nominal tractor power.

152 [6.0]

36



41-70

HP**

min-max

40-85

40-85

40-85

48-85

48-95

55-95



27

The compact side shift prevents damage to trees and enables the operator to avoid obstacles. Weight is close to the tractor.



265 [104]

120 [47]

Maintenance in the Orchards & Vineyards and Equipment for Organic Farming

In order to keep the orchards clean, SEPPI M. offers a classic spraying system as well as several mechanical attachments for organic farming. The accessories are connected to the mulcher with the **quick coupling system X-FAST**. Some of the attachments can also be coupled to the **carrier PORT-X** with 3-point-linkage.



The **outrigger XSC** is specialized for inter-row mowing. The double XSC outrigger also adapts to row widths. This makes mowing much faster and more efficient.

Below you can find an overview of our accessories. For further details refer to the brochure EQUIPMENT for UNDER CANOPY MAINTENANCE



The **cultivator XSA** supports organic agriculture. A mechanical process cuts the roots of weeds and brings them to the surface.



The brushes of the **shoot remover XSP** clean the trunk and remove shoot, suckers and straw mechanically – without chemicals.



With the **sweeper XAN** you may collect leaves and prunings from row sides and bring them into an ideal position for mulching: in front of the mulching mower.



The **conveyer belt XTR** deposits grass to the right of the mulcher. This inhibits the growth of the grass and allows to reduce the use of chemicals.



The **herbicide spraying system XID** may be mounted to many SEPPI mowers. High-precision nozzles come with adjustable spraying direction.



Rotors and Tools

- ► Flail and flail holder made from forged and tempered steel
- High abrasion resistence and toughness
 Self sharpening thanks to ideal cutting and free angle
- ► High tensile bolt, bolt head protected from wear
- ► Special safety nut




SMW SMW DUO SMO

SMW/SMO: standard on SML, SMWA ref cf, SMWA s, SMWA slim, SMWO, SMO, SMO rev cf and SMWO fh

SMW DUO: standard on SMWA k

ROTOR WITH FLAILS



ROTOR WITH KNIVES



FORESTRY ROTOR WITH FLAILS



SMW/SMO: option on SMWA ref cf, SMWA s, SMWA slim, SMWA k, SMWO, SMO, SMO rev cf and SMWO fh knives on shackles: option on SML



.

All contents reserved. Specifications are subject to change without prior notice.



Mulching Equipment Pioneers

Founded in 1939 by Max Seppi, SEPPI M. is now one of the foremost manufacturer in its sector - not only in Europe, but worldwide. A pioneer like no other, SEPPI has been manufacturing mulching equipment for more than 45 years. SEPPI's mission is "To improve the professional's work through innovative and efficient solutions".

The many years of experience, together with the tireless research for more advanced technologies and more resistant materials result in the premium quality of the SEPPI equipment with tough machines that are reliable even under extreme working conditions.

The biggest gratification over the past 75 years has been our satisfied customers, who have benefitted from long and efficient work with the SEPPI equipment – a continuous motivation to keep on focusing on high quality! The family-based character of the company today being led by the third generation, stands for fair and responsible business relationships.

Discover the many advantages of owning SEPPI equipment!









AGRICULTURAL, FORESTRY AND INDUSTRIAL MOWERS

SEPPI M. S.p.A. - Zona Artigianale 1 - I-39052 Caldaro (Bolzano) Italy Tel. +39 0471 963550 - Fax +39 0471 962547 - sales@seppi.com - www.seppi.com

AUTHORIZED DEALER



Ask our team for further infomation!